



Acrodisc® PSF Syringe Filters

Ideal for HPLC and UHPLC automated sample processing and sample clarification



- Accurate pore size rating Acrodisc PSF syringe filters are more retentive than standard 25 mm devices and are available with single-layer membranes or multilayer glass fiber prefilters.
- Superior HPLC column protection Better retention efficiency helps extend column life as much as 52 times.
- Quick and easy filtration GxF multi-layer prefilter provides two to four times the throughput of standard glass fiber prefilter devices.
- Safety feature Filter housing has been designed to withstand high operating pressure to avoid filter burst during use.
- Versatile Available with a water wettable wwPTFE membrane for maximum chemical compatibility, fast flow rates, low protein binding and low levels of UV absorbing extractables.
- Automation certified Designed to be fully compatible and reliable for use with automated test systems.

Filtration. Separation. Solution.sm

Certifications

Automation Certification

Pall's Acrodisc PSF syringe filters are certified to work in automated and semi automated systems. This certification is granted to syringe filters that meet stringent requirements for automated dispensing and robotic handling. Acrodisc PSF syringe filters are fully compatible with automated workstations to facilitate smooth operation and worry free performance 24 hours a day.

HPLC Certified

Pall Laboratory certifies Acrodisc PSF syringe filters with PTFE, Nylon, PVDF or wwPTFE membrane to be low in UV absorbing extractables. They have been tested for compatibility with common HPLC solvents (water, acetonitrile and methanol) using established HPLC procedures. Filtrate from a statistically significant sampling of Acrodisc PSF syringe filters was collected and run under gradient mobile phase conditions at three common wavelengths. The chromatograms of the solvent blanks and samples were compared. Samples from each production lot were also compared to a standard to determine if any extraneous peaks were present.

Ion Chromatography Certified

Pall Laboratory certifies that the following Ion Chromatography (IC) Acrodisc PSF syringe filters have been tested using a highly sensitive ion chromatography technique: AP-4785.

To monitor inorganic extractables, samples from each lot are tested. Actual background levels of filter extractables are typically less than 20 ppb for chloride, 6 ppb for nitrate, 1 ppb for phosphate and 10 ppb for sulfate.

Specifications

Materials of Construction

Filter Media: wwPTFE (hydrophilic polytetrafluoroethylene), Nylon (hydrophilic nylon), PVDF (hydrophilic polyvinylidene fluoride), PTFE (hydrophobic polytetrafluoroethylene), IC and Supor[®] (hydrophilic polyethersulfone) and Versapor[®] (hydrophilic acrylic copolymer on a non-woven support) membranes GxF Prefilter: Borosilicate glass Housings: Polypropylene

Effective Filtration Area

3.9 cm²

Sample Volume

< 150 mL

Inlet/Outlet Connections

Female threaded luer inlet, male slip luer outlet

VWR Cat. No.	Part Number	Description	Pore Size	Volume (w/air purge)	Typical Hold-Up Operating Temperature	Maximum Operating Pressure	Maximum Typical Water Flow Rate
28143-907 28143-904 28143-908	AP-4527 AP-4523 AP-4529	GxF/Glass	1 µm	< 125 µL	82 °C (180 °F) at 2.1 bar (210 kPa, 30 psi)	4.1 bar (410 kPa, 60 psi) at 21-24 °C (70-75 °F)	795 mL/min at 1.0 bar (100 kPa, 15 psi)
97027-936 97027-938 <u>97027-940</u>	AP-4786 AP-4787 AP-4788	GxF/Nylon	0.2 µm	< 150 µL	55 °C (131 °F) at 2.1 bar (210 kPa, 30 psi)	4.1 bar (410 kPa, 60 psi) at 21-24 °C (70-75 °F)	115 mL/min at 2.1 bar (210 kPa, 30 psi)
28143-915 28143-910 <u>28143-912</u>	AP-4548 AP-4549 AP-4528	GxF/Nylon	0.45 µm	< 150 µL	55 °C (131 °F) at 2.1 bar (210 kPa, 30 psi)	4.1 bar (410 kPa, 60 psi) at 21-24 °C (70-75 °F)	215 mL/min at 2.1 bar (210 kPa, 30 psi)
97027-944 97027-946	AP-4790 AP-4791	GxF/PTFE	0.2 µm	< 125 µL	100 °C (212 °F) at 2.1 bar (210 kPa, 30 psi)	4.1 bar (410 kPa, 60 psi) at 21-24 °C (70-75 °F)	NA
28143-869 28143-872 28143-870	AP-4301 AP-4303 AP-4302	GxF/PTFE	0.45 µm	< 125 µL	100 °C (212 °F) at 2.1 bar (210 kPa, 30 psi)	4.1 bar (410 kPa, 60 psi) at 21-24 °C (70-75 °F)	395 mL/min at 1.0 bar (100 kPa, 15 psi) (MeOH)
97027-948 97027-950 97027-956	AP-4792 AP-4793 AP-4794	GxF/PVDF	0.2 µm	< 125 µL	82 °C (180 °F) at 2.1 bar (210 kPa, 30 psi)	4.1 bar (410 kPa, 60 psi) at 21-24 °C (70-75 °F)	95 mL/min at 2.1 bar (210 kPa, 30 psi)
16003-728 16003-730 16003-726	AP-4309 AP-4310 AP-4308	GxF/PVDF	0.45 µm	< 125 µL	82 °C (180 °F) at 2.1 bar (210 kPa, 30 psi)	4.1 bar (410 kPa, 60 psi) at 21-24 °C (70-75 °F)	144 mL/min at 2.1 bar (210 kPa, 30 psi)
97027-952 97027-954	AP-4798 AP-4799	GxF/Supor	0.2 µm	≤ 200 µL	100 °C (212 °F) at 2.1 bar (210 kPa, 30 psi)	4.1 bar (410 kPa, 60 psi) at 21-24 °C (70-75 °F)	190 mL/min at 2.1 bar (210 kPa, 30 psi)
28143-372 28143-374	AP-4425 AP-4426	GxF/Supor	0.45 µm	≤ 200 µL	100 °C (212 °F) at 2.1 bar (210 kPa, 30 psi)	4.1 bar (410 kPa, 60 psi) at 21-24 °C (70-75 °F)	360 mL/min at 2.1 bar (210 kPa, 30 psi)



VWR Cat. No.	Part Number	Description	Pore Size	Typical Hold-Up Volume (w/air purge)	Maximum Operating Temperature	Maximum Operating Pressure	Typical Water Flow Rate
76308-668 76308-670 76308-672	AP-4913 AP-4914 AP-4915	GxF/wwPTFE	0.2 μm	≤ 220 µL	55 °C (131 °F) at 2.1 bar 4.1 bar (410 kPa, 60 psi)	6.2 bar (620 kPa, 90 psi) at 21-24 °C (70-75 °F)	112 mL/min at 2.06 bar (30 psi)
76308-680 76308-682 76308-684	AP-4919 AP-4920 AP-4921	GxF/wwPTFE	0.45 µm	≤ 220 µL	55 °C (131 °F) at 2.1 bar 4.1 bar (410 kPa, 60 psi)	6.2 bar (620 kPa, 90 psi) at 21-24 °C (70-75 °F)	224 mL/min at 2.06 bar (30 psi)
28143-890 28143-894	AP-4585 AP-4785	IC (PES)	0.45 µm	< 125 µL	100 °C (212 °F) at 2.1 bar _(210 kPa, 30 psi)	4.1 bar (410 kPa, 60 psi) at 21-24 °C (70-75 °F)	420 mL/min at 2.1 bar (210 kPa, 30 psi)
28143-274 28143-278	AP-4436 AP-4522	Nylon	0.2 µm	< 125 µL	55 °C (131 °F) at 2.1 bar (210 kPa, 30 psi)	4.1 bar (410 kPa, 60 psi) at 21-24 °C (70-75 °F)	115 mL/min at 2.1 bar (210 kPa, 30 psi)
28143-901 28143-882 28143-886	AP-4517 AP-4438 AP-4502	Nylon	0.45 µm	< 125 µL	55 °C (131 °F) at 2.1 bar (210 kPa, 30 psi)	4.1 bar (410 kPa, 60 psi) at 21-24 °C (70-75 °F)	245 mL/min at 2.1 bar (210 kPa, 30 psi)
28143-384 28143-392	AP-4225 AP-4521	PTFE	0.2 µm	< 125 µL	100 °C (212 °F) at 2.1 bar (210 kPa, 30 psi)	4.1 bar (410 kPa, 60 psi) at 21-24 °C (70-75 °F)	245 mL/min at 1.0 bar (100 kPa,15 psi) (MeOH)
28143-903 28143-866 28143-884	AP-4518 AP-4219 AP-4501	PTFE	0.45 µm	< 125 µL	100 °C (212 °F) at 2.1 bar (210 kPa, 30 psi)	4.1 bar (410 kPa, 60 psi) at 21-24 °C (70-75 °F)	510 mL/min at 1.0 bar (100 kPa, 15 psi) (MeOH)
97027-962 97027-964	AP-4796 AP-4797	PVDF	0.2 µm	< 100 µL	82 °C (180 °F) at 2.1 bar (210 kPa, 30 psi)	4.1 bar (410 kPa, 60 psi) at 21-24 °C (70-75 °F)	95 mL/min at 2.1 bar (210 kPa, 30 psi)
16003-722 16003-724 16003-720	AP-4519 AP-4408 AP-4500	PVDF	0.45 µm	< 100 µL	82 °C (180 °F) at 2.1 bar (210 kPa, 30 psi)	4.1 bar (410 kPa, 60 psi) at 21-24 °C (70-75 °F)	144 mL/min at 2.1 bar (210 kPa, 30 psi)
28143-380 28143-394	AP-4189 AP-4568	Versapor	0.8 µm	< 125 µL	55 °C (131 °F) at 2.1 bar (210 kPa, 30 psi)	4.1 bar (410 kPa, 60 psi) at 21-24 °C (70-75 °F)	905 mL/min at 3.1 bar (310 kPa, 45 psi)
16003-732 16003-734 16003-736	AP-4000 AP-4001 AP-4002	Versapor	10 µm	< 125 µL	82 °C (180 °F) at 2.1 bar (210 kPa, 30 psi)	4.1 bar (410 kPa, 60 psi) at 21-24 °C (70-75 °F)	1182 mL/min at 1.0 bar (100 kPa, 15 psi)
76308-662 76308-664 76308-666	AP-4910 AP-4911 AP-4912	wwPTFE	0.2 µm	< 100 µL	55 °C (131 °F) at 2.1 bar 4.1 bar (410 kPa, 60 psi)	6.2 bar (620 kPa, 90 psi) at 21-24 °C (70-75 °F)	151 mL/min at 2.06 bar (30 psi)
76308-674 76308-676 76308-678	AP-4916 AP-4917 AP-4918	wwPTFE	0.45	< 100 µL	55 °C (131 °F) at 2.1 bar 4.1 bar (410 kPa, 60 psi)	6.2 bar (620 kPa, 90 psi) at 21-24 °C (70-75 °F)	263 mL/min at 2.06 bar (30 psi)

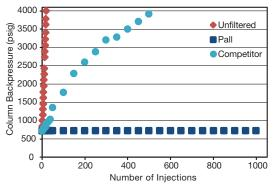
Performance

Retention Efficiency

The Acrodisc PSF filter's retention efficiency can directly increase the life of your HPLC column. More retentive filters will also remove smaller non-dissolved particles that may rest on the head of your HPLC column and affect your analytical results as they dissolve during an analysis. The graph to the right demonstrates that the life of an HPLC column can be extended up to 52 times by filtering samples prior to injection.

Figure 1

Effects of Filters on HPLC Column Life following injections of unfiltered and filtered 0.05% latex sphere suspensions (1). With unfiltered samples, the column failed due to plugging after 19 injections. Samples passed through Competitor filters plugged the columns after 500 injections. No increase in backpressure was observed after 1000 injections of samples filtered with Pall Acrodisc One[™] with wwPTFE membrane.

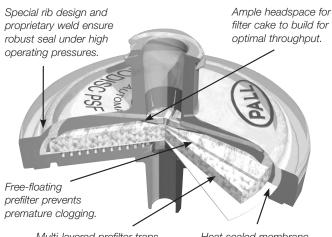


Prefiltration

The GxF Acrodisc PSF syringe filter has a serial glass fiber prefilter to allow for maximum throughput and faster flow rates than standard glass fiber prefilter devices. The multi-layered prefilter traps particulate rated from > 40 to 1 µm.

Figure 2

The Acrodisc PSF Syringe Filter



Multi-layered prefilter traps heterogeneous particulate throughout the matrix and on the surface, extending filter life. Heat sealed membrane ensures particulate retention with no chance of breakthrough.

Automation

Acrodisc PSF syringe filters are specifically designed to meet the exacting requirements of automation systems and to demonstrate critical criteria including smooth filter-to-filter release, consistent turret advancement, exceptional housing strength and a strict outside filter geometry to ensure proper alignment and consistent operation.

Pall's Acrodisc PSF syringe filters are manufactured to the critical tolerances necessary to ensure accurate and reliable performance. These filters have been engineered to specific dimensions to provide uniform housing and optimized inlet and outlet designs. Stringent adherence to such critical dimensions is vital in ensuring consistent filter delivery, positioning and operation of each and every filter that passes through your automated workstations.



Laboratory

Exceptional Housing Strength

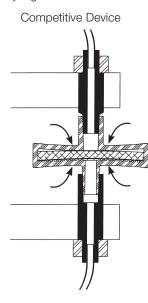
Filter flex or squeeze occurs when the workstation's filter holder compresses soft or weak filter housings. This squeezing effect reduces effective filtration area and can result in early clogging of the membrane. This clogging can potentially result in one of three situations:

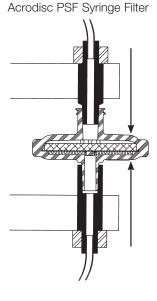
- 1. A leak between the filter and the workstation's filter holder seal.
- 2. An increase in back pressure resulting in operation shutdown.
- 3. The filter housing bursts.

Filter squeeze is not a problem for the Acrodisc PSF syringe filter. The specially designed support ribbing, thick walls, and proprietary housing weld ensure a robust seal and a filter housing that can withstand excessive force both internally and externally.

Figure 4

Filter Squeeze, Competitive Device vs. Acrodisc PSF Syringe Filter





Smooth Filter-to-Filter Release

Filter sticking occurs when the filters do not easily release from one another, from the workstation's filter holder luer at the filtration station or from the filter weight. (The filter weight seats the filter in the dispenser hole). If the filter does not release from the weight or the next filter in the dispensing area, the turret will jam. The workstation's sensor will indicate that a filter has not advanced into place and the system will "error" or shutdown.

The Acrodisc PSF syringe filter has been designed so the filters cannot be forced too tightly together or to the automation components, allowing a smooth release while still meeting ANSI/ISO filter luer standards.

Figure 5 Smooth Filter-to-Filter Release



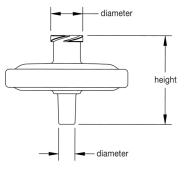
Strict "Outside Filter Geometry"

Consistent filter dimensions are critical for smooth operation in automated equipment. The Acrodisc PSF syringe filter has strict dimensional specifications in height and width to ensure proper alignment and filter luer-to-instrument placement.

Figure 6

Consistent Filter Dimensions

Consistent Turret Advancement



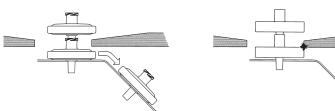
As the turret or carousel in systems turn to dispense a filter, the bottom filter on a stack drops into the filter separator area and

a wedge mechanism separates the filter from the filter stack. If the filters are pressed too tightly together, the turret does not exert enough force to pull the filters apart. Occasionally when this happens, the filter stack will "jump" in the dispenser as the turret attempts to turn and the square-top shoulder on a syringe filter will snag on the edge of the separator wedge. When the turret freezes and a filter is not dispensed, the system errors and shuts down.

The Acrodisc PSF syringe filter's quick-releasing filter luers separate easily. The slightly rounded upper shoulder on the device allows the filter to consistently slide under the wedge for trouble free separation from the filter stack and smooth filter advancement along the workstation track.

Figure 7

Consistent Turret Advancement



Chemical Compatibility Guide for Acrodisc PSF Syringe Filters

Solvent	wwPTFE	PTFE	Glass	Versapor	Nylon	IC, Supor (PES)	PVDF
Acetone	R	R	R	NR	R	NR	NR
Acetonitrile	R	R	R	NR	R	R	R
Acetic Acid, glacial	R	R	R	NR	NR	R	R
n-Butanol	R	R	R	R	R	R	R
Chloroform	R	R	R	NR	R	NR	NR
Dimethyl Formamide	R	R	R	NR	R	NR	NR
Dimethyl Sulfoxide	R	R	R	NR	R	NR	R
Ethanol	R	R	R	R	R	R	R
Ethyl Acetate	R	R	R	R	R	NR	R
Ethel Ether	R	R	R	R	R	R	R
Hydrochloric Acid (1N)	R	R	R	•	NR	R	R
Hexane, dry	R	R	R	R	R	LR	R
Methanol	R	R	R	R	R	R	R
Methylene Chloride	R	R	R	NR	R	NR	R
Methyl Ethyl Ketone	R	R	R	NR	R	NR	NR
N-Methyl Pyrrolidone	R	R	R	•	NR	NR	R
Isopropanol	R	R	R	R	R	R	R
Sodium Hydroxide (3N)	R	R	R	R	R	R	NR
Tetrahydrofuran	R	R	R	NR	R	NR	NR
Tetrahydrofuran/water (50/50)	R	R	R	•	R	•	R
Toluene	R	R	R	R	R	R	R
Water	R	R	R	R	R	R	•
Ammonium Hydroxide	R	R	R	•	•	•	•

R = RESISTANT. No significant change was observed in flow rate or bubble point of the membrane.

LR = LIMITED RESISTANCE. Moderate changes in physical properties or dimension of the membrane were observed. The filter may be suitable for short term, non-critical use at room temperature.

NR = NOT RESISTANT. The membrane is basically unstable. In most cases, extensive shrinkage or swelling occurs. The filter may gradually weaken or partially dissolve after extended exposure.

• = Insufficient data. Trial testing is recommended.

Test Methods: The data presented in this chart is a compilation of testing by Pall Corporation with certain chemicals, manufacturer's data, or compatibility recommendations from the Compass Corrosion Guide, by Kenneth M. Pruett. This data is intended to provide expected results when filtration devices are exposed to chemicals under static conditions for 48 hours at 25 °C (77 °F), unless otherwise noted. This chart is intended only as a guide. Accuracy cannot be guaranteed. Users should verify chemical compatibility with a specific filter under actual use conditions, is affected by many variables including temperature, pressure, concentration, and purity. Various chemical combinations prevent complete accuracy.


Ordering Information

Acrodisc One PSF Syringe Filters, 25 mm

VWR Cat. No.	Pall Part No.	Description	Pkg
76308-662	AP-4910	0.2 µm wwPTFE	200/pkg
76308-664	AP-4911	0.2 µm wwPTFE, AutoPack™ tubes	200/pkg
76308-666	AP-4912	0.2 µm wwPTFE	1000/pkg
76308-668	AP-4913	0.2 µm GXF/wwPTFE	200/pkg
76308-670	AP-4914	0.2 µm GF/wwPTFE, AutoPack tubes	200/pkg
76308-672	AP-4915	0.2 µm GXF/wwPTFE	1000/pkg
76308-674	AP-4916	0.45 µm wwPTFE	200/pkg
76308-676	AP-4917	0.45 µm wwPTFE, AutoPack tubes	200/pkg
76308-678	AP-4918	0.45 µm wwPTFE	1000/pkg
76308-680	AP-4919	0.45 µm GXF/wwPTFE	200/pkg
76308-682	AP-4920	0.45 µm GXF/wwPTFE, AutoPack tubes	200/pkg
76308-684	AP-4921	0.45 µm GXF/wwPTFE	1000/pkg

Acrodisc PSF Syringe Filters, 25 mm VWR Pall

VWR Cat. No.	Pall Part No.	Description	Pkg
28143-907	AP-4527	GxF/Glass Fiber, AutoPack tubes	25/pkg, 200/cs
28143-904	AP-4523	GxF/Glass Fiber	50/pkg, 200/cs
28143-908	AP-4529	GxF/Glass Fiber	1000/pkg
97027-936	AP-4786	GxF/0.2 µm with Nylon membrane, AutoPack tubes	25/pkg, 200/cs
97027-938	AP-4787	GxF/0.2 µm with Nylon membrane	50/pkg, 200/cs
97027-940	AP-4788	GxF/0.2 µm with Nylon membrane	1000/pkg
28143-915	AP-4548	GxF/0.45 µm with Nylon membrane, AutoPack tubes	25/pkg, 200/cs
28143-910	AP-4549	GxF/0.45 μm with Nylon membrane	50/pkg, 200/cs
28143-912	AP-4528	GxF/0.45 µm with Nylon membrane	1000/pkg
97027-944	AP-4790	GxF/0.2 µm with PTFE membrane	50/pkg, 200/cs
97027-946	AP-4791	GxF/0.2 µm with PTFE membrane	1000/pkg
28143-869	AP-4301	GxF/0.45 µm with PTFE membrane, AutoPack tubes	25/pkg, 200/cs
28143-872	AP-4303	GxF/0.45 µm with PTFE membrane	50/pkg, 200/cs
28143-870	AP-4302	GxF/0.45 µm with PTFE membrane	1000/pkg
97027-948	AP-4792	GxF/0.2 µm with PVDF membrane, AutoPack tubes	25/pkg, 200/cs
97027-950	AP-4793	GxF/0.2 μm with PVDF membrane	50/pkg, 200/cs
97027-956	AP-4794	GxF/0.2 µm with PVDF membrane	1000/pkg
16003-728	AP-4309	GxF/0.45 µm with PVDF membrane, AutoPack tubes	25/pkg, 200/cs
16003-730	AP-4310	GxF/0.45 µm with PVDF membrane	50/pkg, 200/cs
16003-726	AP-4308	GxF/0.45 µm with PVDF membrane	1000/pkg



VWR Cat. No.	Pall Part No.	Description	Pkg
97027-952	AP-4798	GxF/0.2 µm with Supor membrane, AutoPack tubes	25/pkg, 200/cs
97027-954	AP-4799	GxF/0.2 μm with Supor membrane	50/pkg, 200/cs
28143-372	AP-4425	GxF/0.45 µm with Supor membrane	50/pkg, 200/cs
28143-374	AP-4426	GxF/0.45 µm with Supor membrane	1000/pkg
28143-890	AP-4585	0.45 μ m with IC (PES) membrane	50/pkg, 200/cs
28143-894	AP-4785	0.45 µm with IC (PES) membrane	1000/pkg
28143-274	AP-4436	0.2 µm with Nylon membrane	50/pkg, 200/cs
28143-278	AP-4522	0.2 µm with Nylon membrane	1000/pkg
28143-901	AP-4517	0.45 µm with Nylon membrane, AutoPack tubes	25/pkg, 200/cs
28143-882	AP-4438	0.45 µm with Nylon membrane	50/pkg, 200/cs
28143-886	AP-4502	0.45 µm with Nylon membrane	1000/pkg



VWR Cat. No.	Pall Part No.	Description	Pkg
28143-384	AP-4225	0.2 μm with PTFE membrane	50/pkg, 200/cs
28143-392	AP-4521	0.2 µm with PTFE membrane	1000/pkg
28143-903	AP-4518	0.45 µm with PTFE membrane, AutoPack tubes	25/pkg, 200/cs
28143-866	AP-4219	0.45 μm with PTFE membrane	50/pkg, 200/cs
28143-884	AP-4501	0.45 µm with PTFE membrane	1000/pkg
97027-962	AP-4796	0.2 μm with PVDF membrane	50/pkg, 200/cs
97027-964	AP-4797	0.2 µm with PVDF membrane	1000/pkg
16003-722	AP-4519	0.45 µm with PVDF membrane, AutoPack tubes	25/pkg, 200/cs
16003-724	AP-4408	0.45 μm with PVDF membrane	50/pkg, 200/cs
16003-720	AP-4500	0.45 µm with PVDF membrane	1000/pkg

VWR Cat. No.	Pall Part No.	Description	Pkg
28143-380	AP-4189	0.8 µm with Versapor membrane	50/pkg, 200/cs
28143-394	AP-4568	0.8 µm with Versapor membrane	1000/pkg
16003-732	AP-4000	10 µm with Versapor membrane, AutoPack tubes	25/pkg, 200/cs
16003-734	AP-4001	10 μm with Versapor membrane	50/pkg, 200/cs
16003-736	AP-4002	10 µm with Versapor membrane	1000/pkg



Ordering: vwr.com

© 2019 Pall Corporation. Pall, (ALL), Acrodisc, Acrodisc One, AutoPack, Supor, and Versapor are trademarks of Pall Corporation. © indicates a trademark registered in the USA. *Filtration. Separation. Solution.* is a service mark of Pall Corporation.

4/19, PDF, GN19.0218

Filtration. Separation. Solution.sm



1.800.932.5000 | VWR.COM

Prices and product details are current when published and subject to change without notice. | Certain products may be limited by federal, state, provincial, or local regulations. | VWR, part of Avantor, makes no claims or warranties concerning sustainable/green products. Any claims concerning sustainable/green products are the sole claims of the manufacturer and not those of VWR International, LLC and/or Avantor, inc. or affiliates. All prices are in US dollars unless otherwise noted. Offers valid in US and Canada, void where prohibited by law or company policy, while supplies last. I Trademarks are owned by Avantor, inc. or its affiliates, unless otherwise noted. | Visit vwr.com to view our privacy policy, trademark owners, and additional disclaimers. © 2019 Avantor, Inc. All rights reserved.